

Government of Western Australia North Metropolitan Health Service Mental Health, Public Health and Dental Services

# **Mental Health Nursing**





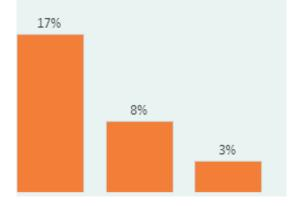
# **Acknowledgement of Country**

"We acknowledge the Noongar People as the traditional owners and custodians of the land on which we work and pay respect to elders past and present. NMHS recognises, respects and values Aboriginal cultures as we walk a new path together".

## How common is mental illness?

In the previous 12 months...

about 1 in 6 (17%, or 3.3 million) Australians experienced an *Anxiety* disorder, 8% an *Affective* disorder and 3% a *Substance* Use disorder.





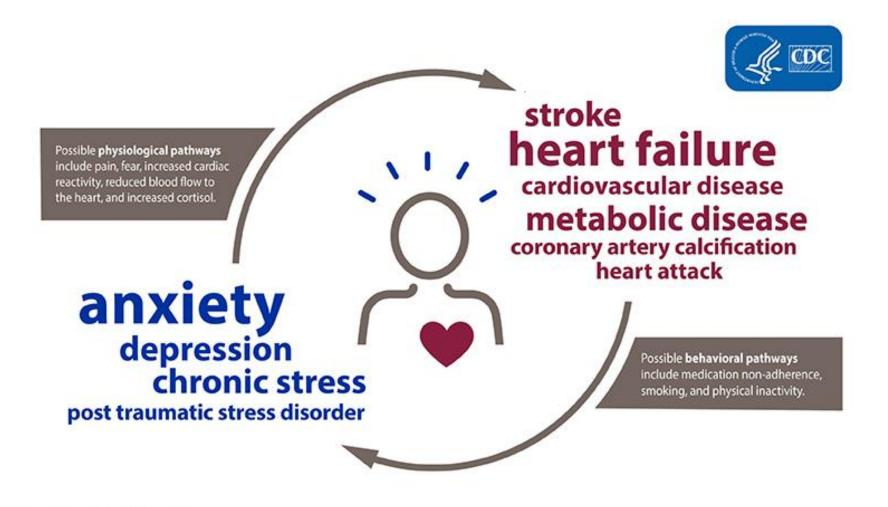
More than two in five Australians (42.9 per cent) aged 16–85 years have experienced a mental disorder in their lifetime



almost 1 in 7 (14%) children and adolescents aged 4–17 years are estimated to have experienced a mental illness.



#### Physical Illness can also affect Mental Health



# Why choose a career in MH nursing

- Mental Health is a growing sector with many varied opportunities.
- Nursing in Mental Health offers a unique opportunity to make a real difference to the outcomes of the vulnerable people in our communities
- Holistic, person centred care assessing mental, physical, psychosocial, cultural and spiritual needs
- Caring for patients through their mental health crisis until they can return back to their optimum stabilised mental state
- Patient advocacy
- Establishing trusting and therapeutic relationship
- Working within a Multidisciplinary team
- Mental Health assessment and interventions
- Mental Health promotion and prevention

https://youtu.be/qJR1MI585tg?si=RfiNLderNGmEa6hP

# Why choose a career in Mental Health?

- Increase knowledge and understanding of mental illness and the effects it has on individuals /families
- Consolidate professional practice
- Gain experience of caring for people with lived experiences of mental illness
- Coordinating collaborative care planning
- More time with patients/clients as you develop a programme of complex interventions and deliver specialised care, you build rapport and a therapeutic relationship with your patients.
- Caring for people with a broad range of conditions
- Challenging yet rewarding career
- Constantly learning new skills

#### **Developing & Building on Interpersonal Skills**

- Expert communicator with clients, colleagues, family and friends; community members
- Becoming more resilient and having more compassion and empathy
- Expert in de-escalating potential conflict
- Excellent teamwork skills (working with multidisciplinary teams)
- Expert in adapting and reacting quickly to challenging situations
- Approaching day to day life with more self-confidence
- Great problem solving, critical and logical thinking can help
- Self-awareness and the use of effective communication techniques

# **Consolidating skills**

Holistic care – physical and mental health

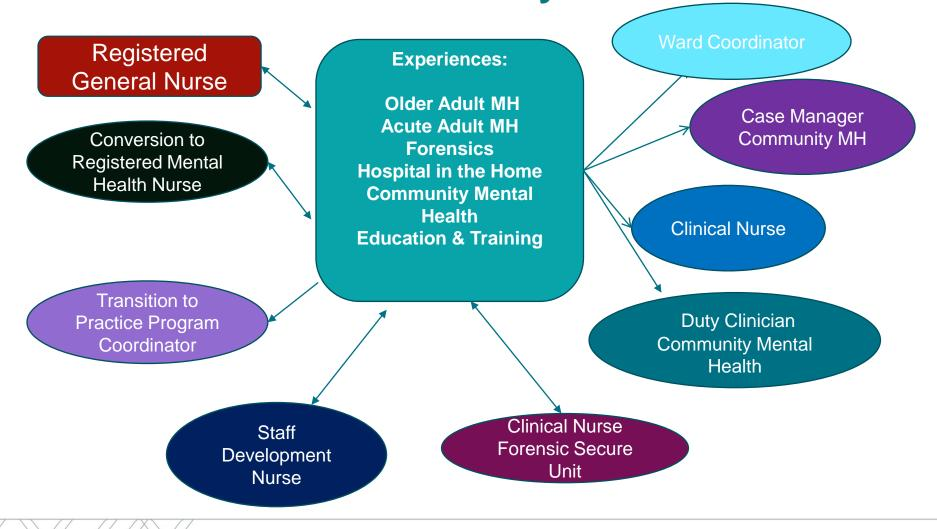
• People with mental illness are more likely to develop physical illness.

 Mental health and physical health are fundamentally linked – utilising acquired skills in comprehensive nursing.

## **Career pathway**

- Highly valued and respected workforce
- Demand for Mental Health services is increasing
- Secure employment opportunities
- Variety of career pathways to develop a broad range of skills
- Mental Health Nursing is an integral part of the solution
- Learning something new every day

Real Life Career Pathway: Liz



# Where can you work as a Mental Health Nurse?

#### Midland Adult Community Mental Health

State Forensics Mental Health Services

Fiona Stanley Hospital

Rockingham Peel Group

Royal Perth Hospital

King Edward Memorial Hospital

Peel Health Campus
Part of Ramsay Health Care

Fremantle Hospital

**Armadale Health Service** 

Sir Charles Gairdner Hospital

Fiona Stanley Hospital

Joondalup Health Campus

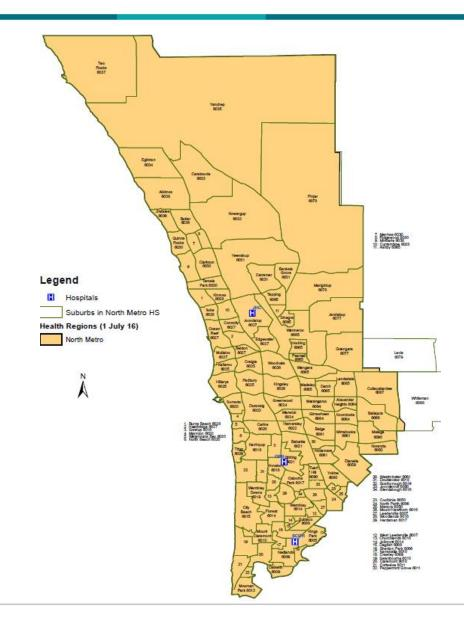
Bentley Health Service

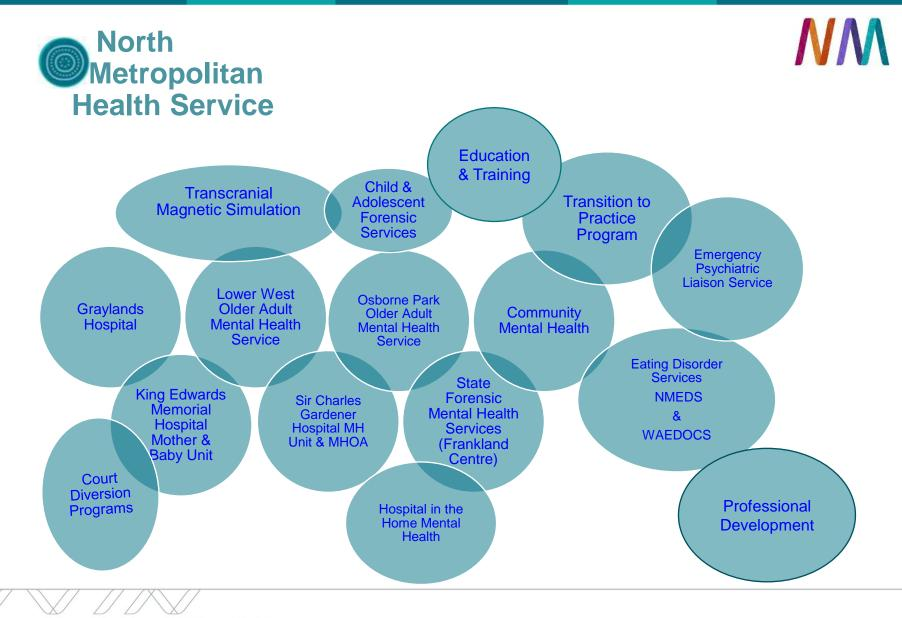
**Graylands Hospital** 

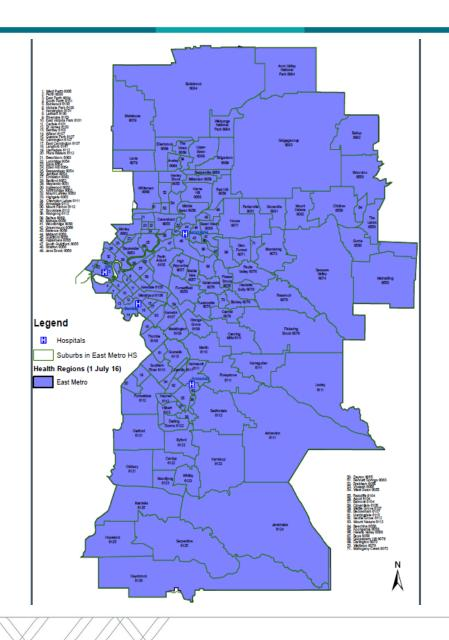
WA Country Health Service

City East Community Mental Health Service

#### North Metropolitan Health Service Catchment







East
Metropolitan
Health Service
Catchment



#### Royal Perth Bentley Group

Wungen Kartup Mental Health Service Bentley, City East & Midland Mental Health Community Programs Bentley & Royal Perth Inpatient Mental Health Mental Health Emergency Response Line MHERL

East Metro Youth Unit EMyU Bentley Health Service Mental Health Inpatient City East Mobile Clinical Outreach Team MCOT

Youth Community Assessment Team YCATT

Active Recovery Team ART

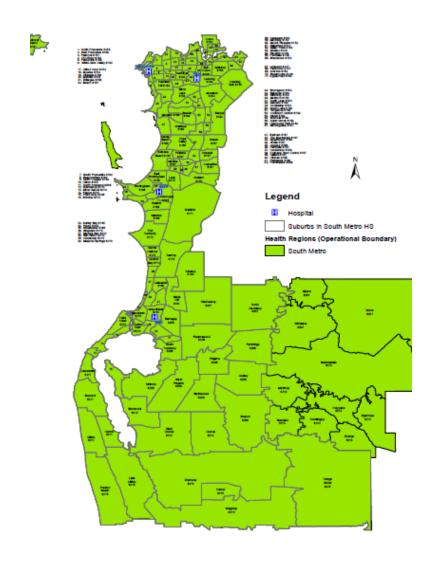
Wungen Kaat Centre TCU Royal Perth Mental Health Emergency Centre MECH

Midland Wellness Clinic Bentley Early Intervention Psychosis Service EIPS

Individualised Community Living Strategy ICLS

Older Adult Community Mental Health

#### South Metropolitan Health Service

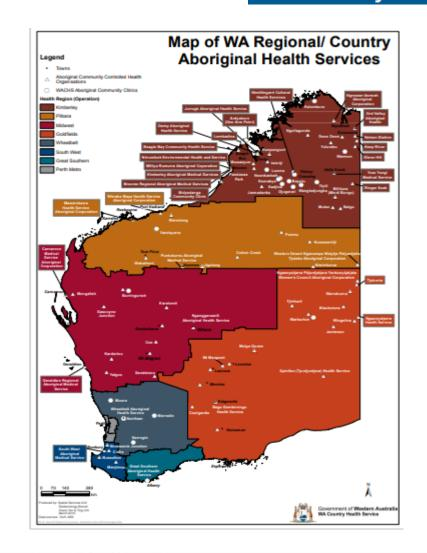


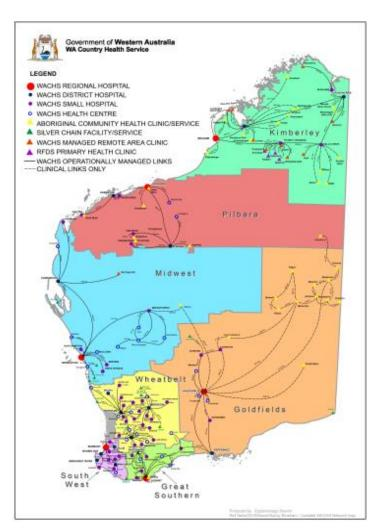


#### South Metropolitan Health Service



#### **WA Country Health Service**







#### **WA Country Health Service**





Mental health services





#### •Aboriginal health services



# **Any Questions?**

# Thank you for your time

#### References

- Australian Burden of Disease Study
- The Australian institute of health and welfare
- Australian bureau of statistics
- And other stuff