

Paediatric Respiratory Pathogen Report Week 20, 15th May – 21st May 2023

- Influenza proportion positive in paediatric patients increased this week and remains above levels historically observed at this time of year.
- PathWest detected 77 influenza cases in paediatric patients. Of these, 47 were influenza A/H1, 19 influenza A yet to be subtyped and 11 were influenza B. 72% of these detections were in children from the Metro area.
- Other common respiratory viruses detected in paediatric patients this week were RSV (29 cases), rhinovirus (23 cases), SARS-CoV-2 (17 cases) and adenovirus (16 cases).
- RSV proportion positive increased remains and below levels historically observed at this time of year.

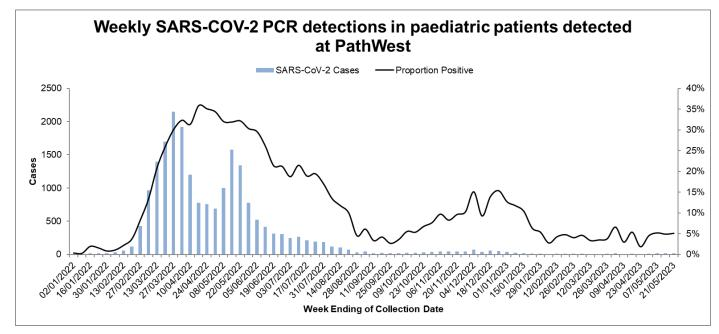


Figure 1: Daily SARS-CoV-2 detections in hospital attending patients and community paediatric patients. Data is for PCR samples tested by PathWest only.

SARS-CoV-2 PCR cases and proportion positive in paediatric patients remain low this week.

Data is representative of all patients attending a hospital (public or private) in Western Australia, for which a respiratory sample was collected and tested at a PathWest laboratory.

PathWest Paediatric Respiratory Pathogen Report 24/05/2023

Page 1 of 5



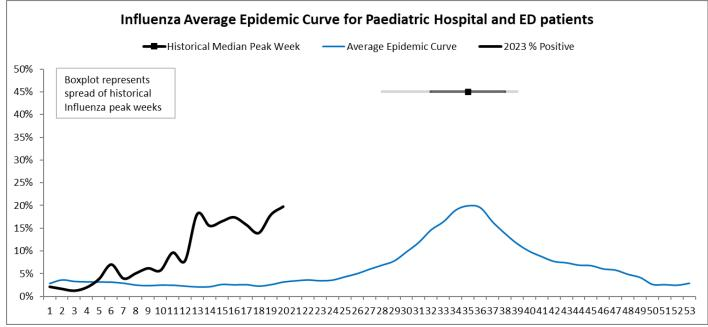


Figure 2: The current season plotted against the Paediatric Influenza Average Epidemic Curve. The average epidemic curve was constructed by averaging historic WA seasons using PathWest data from 2007-2019. Data represents all WA hospitalised and ED paediatric patients tested by PathWest.

Influenza proportion positive (19.7%) increased and remains above levels historically observed at this time of year.

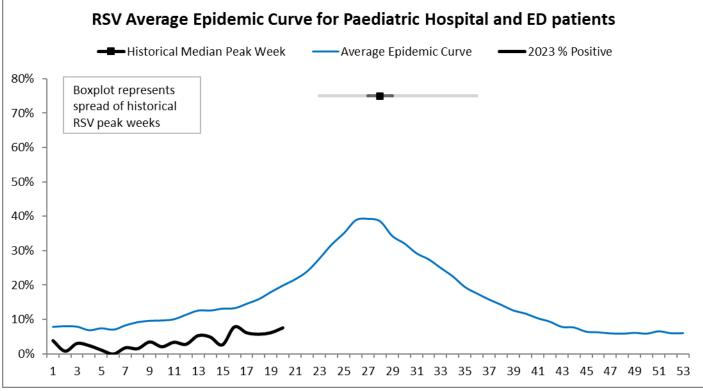


Figure 3: The current season plotted against the Paediatric RSV Average Epidemic Curve. The average epidemic curve was constructed by averaging historic WA seasons using PathWest data from 2007-2019. Data represents all WA hospitalised and ED paediatric patients tested by PathWest.

RSV proportion positive (7.5%) increased and remains below levels historically observed at this time of year.

Data is representative of all patients attending a hospital (public or private) in Western Australia, for which a respiratory sample was collected and tested at a PathWest laboratory.

PathWest Paediatric Respiratory Pathogen Report 24/05/2023



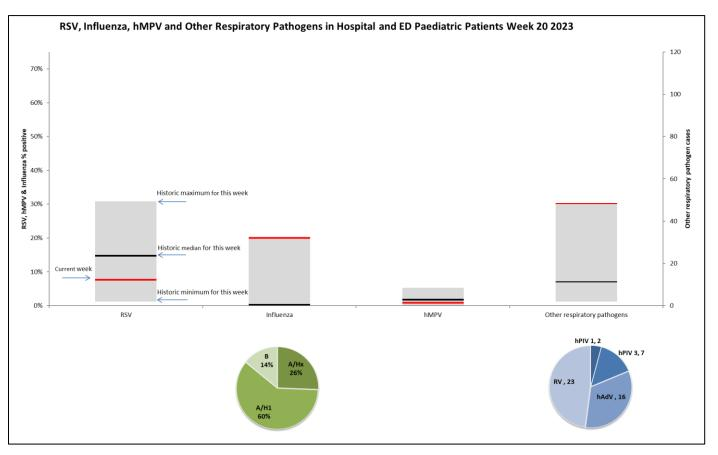


Figure 4: Proportion positive (RSV, hMPV & influenza) or cases (other respiratory pathogens) for the current week (red line) plotted against the historic range (grey box) and median (black line) for this week. Pie charts represent the breakdown of influenza subtypes and the count of other respiratory pathogens. Data represents hospitalised and ED paediatric patients tested by PathWest. Historic data is for years 2007-2019. Please note: Due to the escalation of rapid PCR testing, the number influenza and RSV positive samples which do not receive a subtyping test has increased.

Influenza proportion positive (19.7%) was higher than the historic median (0%) for this week. RSV proportion positive (7.4%) was lower than the historical median (14.5%) for this week. Other respiratory virus detections were higher than the historic median for this week. These detections were predominantly adenovirus, rhinovirus and parainfluenza viruses. Testing for these viruses is currently higher than it has been in previous years.

Data is representative of all patients attending a hospital (public or private) in Western Australia, for which a respiratory sample was collected and tested at a PathWest laboratory.

PathWest Paediatric Respiratory Pathogen Report 24/05/2023



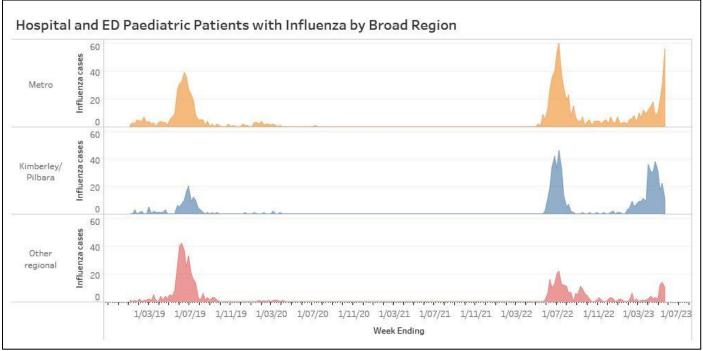


Figure 5: Hospital attending paediatric patients with influenza in Perth metropolitan region, in both Kimberley and Pilbara combined and in the remaining regions combined.

Of the 77 paediatric influenza cases this week, 56 were from the Metro area, 7 were from the Kimberley, 5 were from the Goldfields, 4 from each of the Pilbara and Southwest and one from the Great Southern.

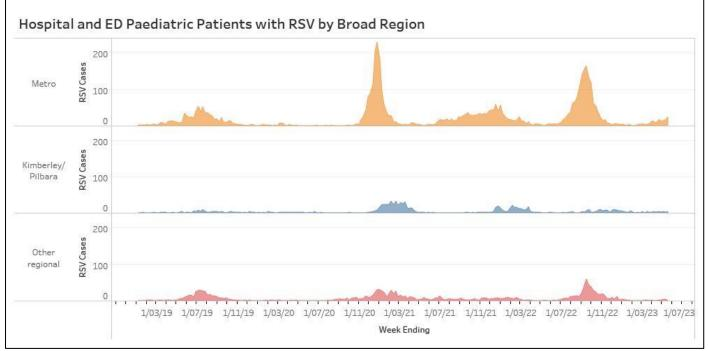


Figure 6: Hospital attending paediatric patients with RSV in Perth metropolitan region, in both Kimberley and Pilbara combined and in the remaining regions combined.

Of the 29 paediatric RSV cases this week, 26 were from the Metro area, 2 were from the Kimberley and one from the Pilbara.

Data is representative of all patients attending a hospital (public or private) in Western Australia, for which a respiratory sample was collected and tested at a PathWest laboratory.

PathWest Paediatric Respiratory Pathogen Report 24/05/2023



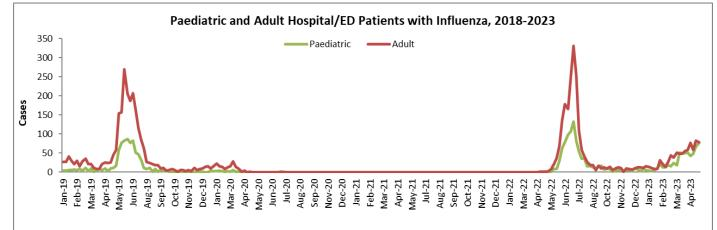


Figure 8: Paediatric and adult hospital attending patients with RSV, 2018-2023.

There were 77 children and 79 adults with influenza who attended a hospital.

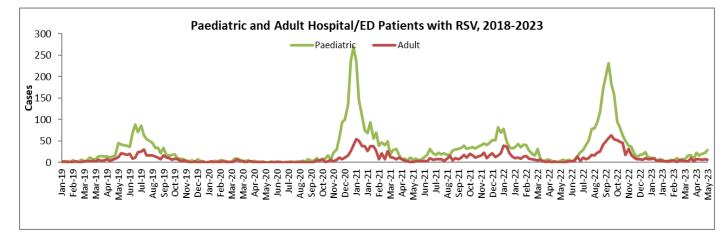


Figure 7: Paediatric and adult hospital attending patients with influenza, 2018-2023.

There were 29 children and 6 adults with RSV who attended a hospital.

Data is representative of all patients attending a hospital (public or private) in Western Australia, for which a respiratory sample was collected and tested at a PathWest laboratory.