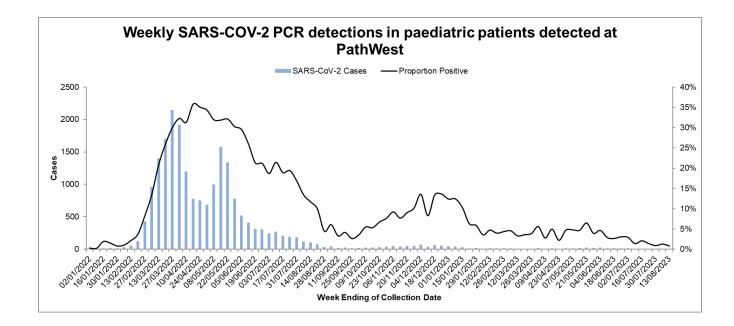


## Paediatric Respiratory Pathogen Report Week 32, 7<sup>th</sup>August – 13<sup>th</sup> August 2023

- Pathwest identified 128 cases of paediatric RSV in this reporting week. RSV proportion positive is similar to historical levels typically observed during this time of the year.
- Influenza proportion positive decreased this week and has fallen below historical levels usually seen at this time of year.
- PathWest detected 39 influenza cases in paediatric patients this week. Of these, 26 were influenza B, 7 were influenza A/H1, 3 influenza A/H3 and 3 influenza A yet to be subtyped.
- Other common respiratory viruses detected in paediatric patients this week were parainfluenza (24 cases), adenovirus (23 cases), rhinovirus (20 cases), and SARS-CoV-2 (4 cases).



**Figure 1**: Weekly SARS-CoV-2 detections in hospital attending patients and community paediatric patients. Data is for PCR samples tested by PathWest only.

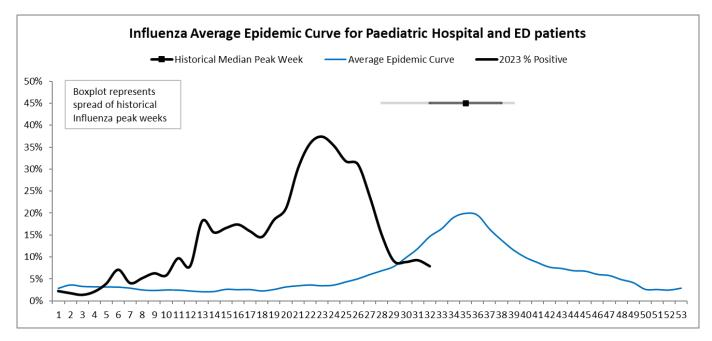
SARS-CoV-2 cases and proportion positive in paediatric patients remain low this week.

Data is representative of all patients attending a hospital (public or private) in Western Australia, for which a respiratory sample was collected and tested at a PathWest laboratory.

PathWest Paediatric Respiratory Pathogen Report 16/08/2023

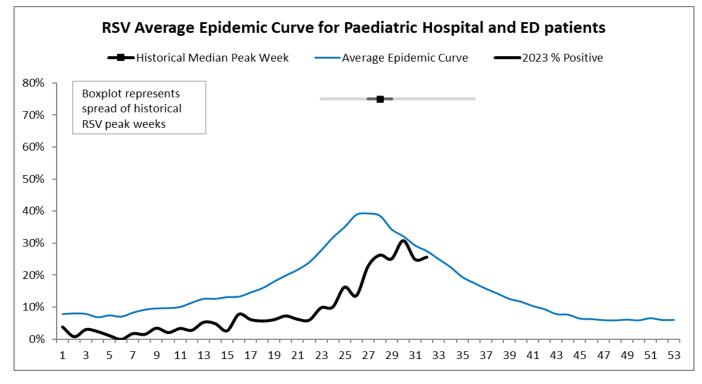
Page 1 of 5





**Figure 2**: The current season plotted against the Paediatric Influenza Average Epidemic Curve. The average epidemic curve was constructed by averaging historic WA seasons using PathWest data from 2007-2019. Data represents all WA hospitalised, and ED paediatric patients tested by PathWest.

Influenza proportion positive (7.9%) slightly declined this week and is now below levels historically observed at this time of year.



**Figure 3**: The current season plotted against the Paediatric RSV Average Epidemic Curve. The average epidemic curve was constructed by averaging historic WA seasons using PathWest data from 2007-2019. Data represents all WA hospitalised, and ED paediatric patients tested by PathWest.

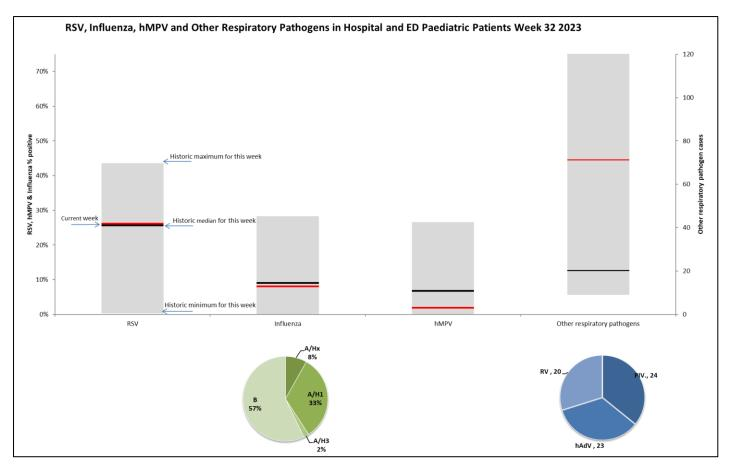
RSV proportion positive (25.9 %) is similar to levels historically observed at this time of last year.

Data is representative of all patients attending a hospital (public or private) in Western Australia, for which a respiratory sample was collected and tested at a PathWest laboratory.

PathWest Paediatric Respiratory Pathogen Report 16/08/2023

Page 2 of 5





**Figure 4**: Proportion positive (RSV, hMPV & influenza) or cases (other respiratory pathogens) for the current week (red line) plotted against the historic range (grey box) and median (black line) for this week. Pie charts represent the breakdown of influenza subtypes and the count of other respiratory pathogens. Data represents hospitalised and ED paediatric patients tested by PathWest. Historic data is for years 2007-2019. Please note: Due to the escalation of rapid PCR testing, the number influenza and RSV positive samples which do not receive a subtyping test has increased.

Influenza proportion positive (7.9%) was less than the historic median (8.8%) for this week. RSV proportion positive (25.9%) was similar to the historical median (25.4%) for this week. Other respiratory virus detections were higher than the historic median for this week. These detections were predominantly adenovirus, rhinovirus, and parainfluenza viruses. Testing for these viruses is currently higher than it has been in previous years.

Data is representative of all patients attending a hospital (public or private) in Western Australia, for which a respiratory sample was collected and tested at a PathWest laboratory.

PathWest Paediatric Respiratory Pathogen Report 16/08/2023

Page 3 of 5



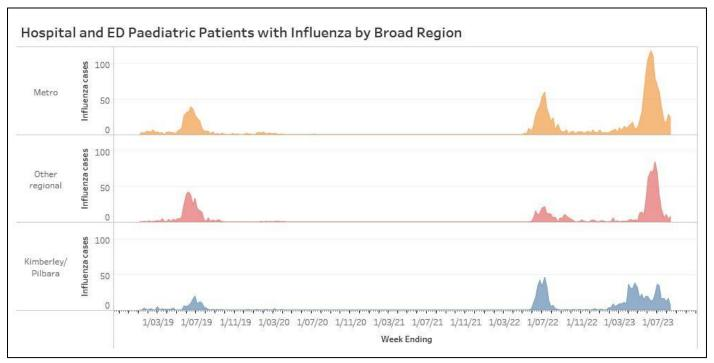


Figure 5: Hospital attending paediatric patients with influenza in Perth metropolitan region, in both Kimberley and Pilbara combined and in the remaining regions combined.

*Of the 39 paediatric influenza cases this week, 24 were from the Metro area, 5 were from the Pilbara, 3 were from the Wheatbelt, 2 each from the Kimberley and Midwest, and 1 each from the Goldfields, Southwest and Great Southern.* 

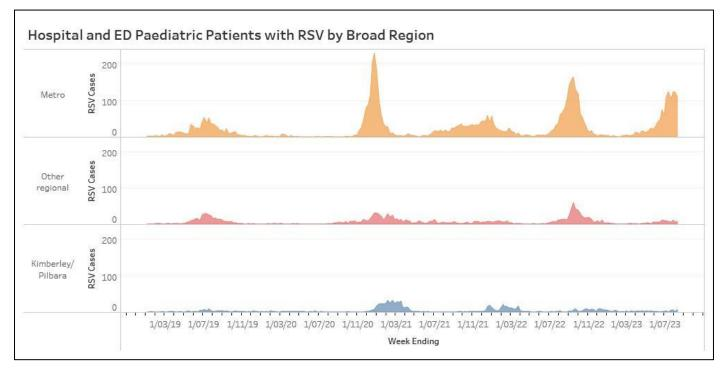


Figure 6: Hospital attending paediatric patients with RSV in Perth metropolitan region, in both Kimberley and Pilbara combined and in the remaining regions combined.

*Of the 128 paediatric RSV cases this week, 112 were from the Metro area, 8 from the Pilbara, 3 from the Southwest, 2 each from Goldfields and Great southern, and 1 from the Midwest.* 

Data is representative of all patients attending a hospital (public or private) in Western Australia, for which a respiratory sample was collected and tested at a PathWest laboratory.

PathWest Paediatric Respiratory Pathogen Report 16/08/2023

Page 4 of 5



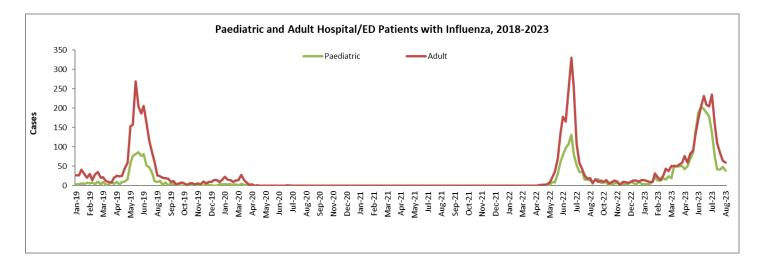


Figure 7: Paediatric and adult hospital attending patients with influenza, 2018-2023.

There were 39 children and 60 adults with influenza who attended a hospital.

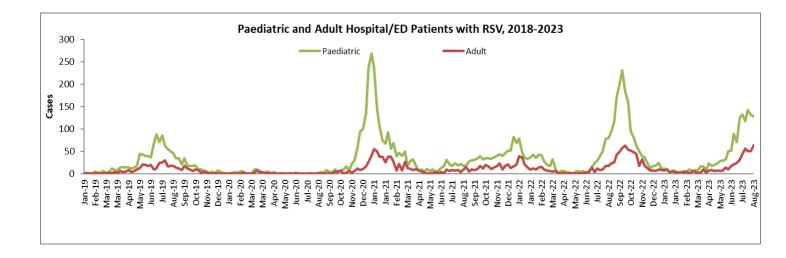


Figure 8: Paediatric and adult hospital attending patients with RSV, 2018-2023.

There were 128 children and 64 adults with RSV who attended a hospital.

Data is representative of all patients attending a hospital (public or private) in Western Australia, for which a respiratory sample was collected and tested at a PathWest laboratory.

PathWest Paediatric Respiratory Pathogen Report 16/08/2023

Page 5 of 5